ECO-0600 (Stand Alone Geothermal Control)

Technical Data Sheet



Submittal: HBX ECO-0600

Project: [

HBX Control Systems Inc. - Specification

Part 1: ECO-0600 Product

- 1. The Hydronic Control must be a full microprocessor control with at least an 16-bit, 140MHz integrated microprocessor chip.
- 2. The control must be capable of utilizing a full-colour backlight character display. The display must be capable of showing the following information on one screen:
 - a. Heat demand
 - b. Cooling demand
 - c. DHW demand
 - d. WWSD (warm weather shutdown)
 - e. CWSD (cold weather shutdown)
 - f. Tank temperature (actual vs. target)
 - g. DHW tank temperature (actual vs. target)
 - h. Outdoor temperature
 - i. Heat pump/backup/reversing valve/system pump are on/off
 - j. Wi-Fi Connection
 - k. Heating or cooling Priority
- 3. The Control must be capable of the following Input/Output Functions
 - a. 2 x Miscellaneous Input Signal Inputs (24VAC 2A)
 - b. 4 x Staging output relays 240VAC 5A (dry contacts)
 - c. 4 x Thermistor Inputs (10k Ohm)
 - d. 3 x Pump/Rev Valve relay outputs 240VAC 5A (dry contacts)
- 4. The control must be capable of automatically calculating and resetting the heating and cooling fluid target temperature based on outdoor temperature (where applicable).
- 5. The control must be capable of controlling and staging up to 4 heat pumps/chillers and a backup boiler.
- 6. The control must be capable of operating a system pump, hot tank pump, cold tank pump, DHW pump and reversing valve.













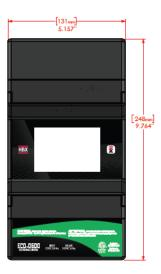
- 7. The Control must have the ability to program and control for Warm Weather Shut Down and Cold Weather Shut Down.
- 8. The Control must be capable of controlling a domestic hot water (DHW) tank.
- 9. The Control must have separate programming parameters for operating a backup heat source.
- 10. The control must allow for heat pump rotation based on time or cycles.
- 11. The control must allow priority setup when there is a heat and cooling demand simultaneously.
- 12. The control must allow viewing temperatures in Celsius (°C) or Fahrenheit (°F)
- 13. The control must be capable of setting pump post purge, exercising and start delay times.
- 14. The control must be a capable of connecting to a Wi-Fi network for remote configuration and monitoring using the SensorLinx mobile app.
- 15. The Control must be ETL approved.

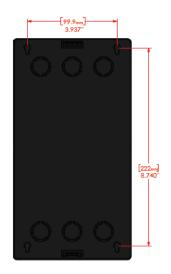
Part 2: Acceptable Products

1. HBX ECO-0600 Geothermal Control

Part 3: Physical Dimensions





















Part 4: Technical Data, Main Parts & Labels

Inputs / Outputs:

- 4 x Thermistor Input (10K Ohm)
- 4 x Staging Output Relays 240VAC 5A (Dry Contacts 3 x AUX Relays
 - 120VAC 1/6hp FLA or LRA 5A Max (Pump)
 - 240VAC 1/2hp FLA or LRA 5A Max (Pump)
 - 120VAC/240VAC 5A Max (Other)

1x Input 120VAC +/- 10% 50/60Hz 250mA Max

FCC ID: 2AHMR-ESP12S

Power Supply:

120 VAC, ± 10%, 50/60Hz 15A Max

Microprocessor:

8-Bit, 8MHz

Languages:

English

Wi-Fi:

2.4 GHz Network Only

Weight:

0.750Kg

Supplied Parts:

2 x HBX 029-0022 - 10K Ohm Thermistor, 12" lead wire

1 x HBX OUT-0100 – 10K Ohm Outdoor Sensor

2 x Cable tie

1x Terminal Screwdriver (2.5mm)

Dimensions:

5.16" W x 9.83" H x 2.64" D (131mm x 246mm x 66.71mm)

ETL Listings:

Meets CSA C22.2 No. 24 Meets UL Standard 873 ETL Control No. 3068143

Storage:

50°F to 104°F (10°C to 40°C)





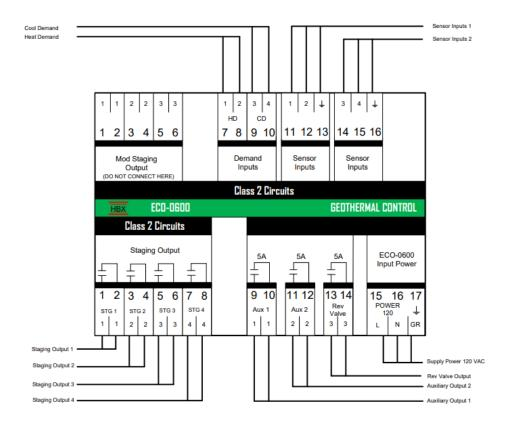








Pin Out / Terminal Block Labels:



Wiring

All signal wiring must be with a minimum of 18AWG wire at a maximum of 500ft.

Demand Outputs

- **7, 8 Demand Signal 1 –** Apply heat demand from a dry contact, or 24VAC.
- **9, 10 Demand Signal 2** Apply cool demand from a dry contact, or 24VAC.

Sensor Inputs

- **11, 13:** Hot tank temperature in dual tank mode, or tank temperature in single tank mode.
- **12, 13:** Cold tank temperature. If the cold tank sensor in not connected, the control assumes single tank operation. If connected, the control will operate in dual tank mode.
- 14, 16: Outdoor temperature
- 15,16: DHW tank temperature













Staging Outputs

1,2: Heat pump 1 output

3,4: Heat pump 2 output

5,6: Heat pump 3 output

7,8: Heat pump 4 output or backup boiler

Relays

9, 10: Aux 1 – Can be used a system pump. Hot tank pump, cold tank pump, DHW pump.

11, 12: Aux 2 – Can be used a system pump. Hot tank pump, cold tank pump, DHW pump.

18, 19: Aux 3 – Used as a Reversing Valve and/or 3 way diverting valves.

*Relays 1, 2 and 3 are dry contacts and rated for a maximum of 5 Amps.

Part 5: HBX Sensor Temperature Conversion / Resistance Table

Celsius	Fahrenheit	Ohms	Celsius	Fahrenheit	Ohms	Celsius	Fahrenheit	Ohms
-30	-22	177,000	15	59	15,714	60	140	2,488
-29	-20.2	166,342	16	60.8	15,000	61	141.8	2,400
-28	-18.4	156,404	17	62.6	14,323	62	143.6	2,315
-27	-16.6	147,134	18	64.4	13,681	63	145.4	2,235
-26	-14.8	138,482	19	66.2	13,071	64	147.2	2,157
-25	-13	130,402	20	68	12,493	65	149	2,083
-24	-11.2	122,807	21	69.8	11,942	66	150.8	2,011
-23	-9.4	115,710	22	71.6	11,418	67	152.6	1,943
-22	-7.6	109,075	23	73.4	10,921	68	154.4	1,876
-21	-5.8	102,868	24	75.2	10,449	69	156.2	1,813
-20	-4	97,060	25	77	10,000	70	158	1,752
-19	-2.2	91,588	26	78.8	9,571	71	159.8	1,693
-18	-0.4	86,463	27	80.6	9,164	72	161.6	1,637
-17	1.4	81,662	28	82.4	8,776	73	163.4	1,582
-16	3.2	77,162	29	84.2	8,407	74	165.2	1,530
-15	5	72,940	30	86	8,056	75	167	1,480
-14	6.8	68,957	31	87.8	7,720	76	168.8	1,431
-13	8.6	65,219	32	89.6	7,401	77	170.6	1,385
-12	10.4	61,711	33	91.4	7,096	78	172.4	1,340
-11	12.2	58,415	34	93.2	6,806	79	174.2	1,297
-10	14	55,319	35	95	6,530	80	176	1,255
-9	15.8	52,392	36	96.8	6,266	81	177.8	1,215
-8	17.6	49,640	37	98.6	6,014	82	179.6	1,177
-7	19.4	47,052	38	100.4	5,774	83	181.4	1,140
-6	21.2	44,617	39	102.2	5,546	84	183.2	1,104
-5	23	42,324	40	104	5,327	85	185	1,070
-4	24.8	40,153	41	105.8	5,117	86	186.8	1,037
-3	26.6	38,109	42	107.6	4,918	87	188.6	1,005
-2	28.4	36,182	43	109.4	4,727	88	190.4	974
-1	30.2	34,367	44	111.2	4,544	89	192.2	944
0	32	32,654	45	113	4,370	90	194	915
1	33.8	31,030	46	114.8	4,203	91	195.8	889
2	35.6	29,498	47	116.6	4,042	92	197.6	861
3	37.4	28,052	48	118.4	3,889	93	199.4	836
4	39.2	26,686	49	120.2	3,743	94	201.2	811
5	41	25,396	50	122	3,603	95	203	787
6	42.8	24,171	51	123.8	3,469	96	204.8	764
7	44.6	23,013	52	125.6	3,340	97	206.6	742
8	46.4	21,913	53	127.4	3,217	98	208.4	721
9	48.2	20,883	54	129.2	3,099	99	210.2	700
10	50	19,903	55	131	2,986	100	212	680
11	51.8	18,972	56	132.8	2,787	101	213.8	661
12	53.6	18,090	57	134.6	2,774	102	215.6	643
13	55.4	17,255	58	136.4	2,675	103	217.4	626
14	57.2	16,464	59	138.2	2,579	104	219.2	609











